
Tumark Marker Shapes




TriMark® and CeleroMarkTMMarkers



SecurMark® Biopsy Site Marker

Enhance follow up ultrasound visualization three to four weeks post-biopsy with bioabsorbable suture-like netting.7

Minimize movement in the biopsy cavity with the bio-absorbable suture-like net. Mark multiple sites with five distinct bio-compatible titanium or stainless-steel permanent shapes.



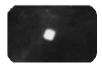


Mammotome HydroMark

Three Distinct Shapes

BARREL (T1)





OPEN COIL (T3)





BUTTERFLY (T4)



